

Explore. Apply. Succeed.

Delaware Employment Link Applicant User Guide

Find us at:

http://statejobs.delaware.gov/

Logging Into DEL	3
Search For Jobs	4-8
Review the Job Postings	9-11
Starting Application Process	12-14
My Job Application	15
The Employment Application	16

Supplemental Questionnaire	17
EEO/AA	18
Profile	19
School	20
Work	21
Resume	22
Review	23
Send	23-24
View or print a submitted application	24
Email Alerts	25-27
Update Information	28
My Application	28
Important Tips	29-30

Logging into the Delaware Employment Link (DEL)


You must be connected to the Internet to enter DEL.

First, launch the Internet Browser.

Enter the address Statejobs.delaware.gov and click enter to land on our home page.







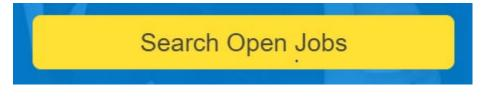


Search for Jobs

There are several ways to do a job search in DEL depending on what you are looking for:

1. Click on Search Open Jobs to view jobs that Merit Agencies have open.

Note: The Department of Technology and Information does use DEL to post their jobs and they are found under the Exempt jobs.



On this page you will see a list of Open Competitive, Casual /Seasonal, In-House, Merit Only, and Exempt-Non-Merit jobs that are open. There are filter options on this page that we will discuss on page

2. Most Non-Merit Agencies do not utilize DEL to post their jobs. These Agencies post on their websites. To View these jobs, select **Other State Opportunities** on the home page.

Other State Opportunities

Once on this page, select the agency you wish to explore opportunities with, and then find their employment section.



Delaware Employment Link Explore. Apply. Succeed.

Overview of Application Services Menu	Non-Merit Opportur	nities		
Application Services Home 🛛	What does the term "Non-Merit" mean? State of Delaware government positions in this category are not governed by a Merit System of Personnel Administration or the State of Delaware Merit Rules.			
How to Apply				
Application Status	Non-Merit Opportunities			
	Delaware National Guard	Justice, Department of		
Help Center	Delaware State Housing Authority	Libraries, Division of		
Practice Application	Delaware State Police	Public Defender's Office		
	Delaware Technical & Community College	Technology and Information, Department of		
	Judicial Branch			

3. To View Education Jobs select on the home page:

Education Jobs

Note: If you sign up for e-mail alerts, the Non-Merit and Education jobs will not be included. Make sure you check these agencies webpages often so that you do not miss any opportunities.

Searching for Jobs in DEL:

Our system was designed for Merit System Agencies.

The types of jobs we post are:

Open Competitive-open to everyone

Merit Only-Only current Merit Employees who have passed probationary period may apply.

In-House- Only current Merit Employees in that agency, who have passed probationary period may apply.

Casual Seasonal- Open to everyone but part-time positions.

Exempt-Non-Merit-Open to everyone but are no governed by Merit Rules

To Utilize DEL Job Search:

Select the Job Search box on the home page <u>https://statejobs.delaware.gov/</u>

1. Scroll down the page and you will **see ALL OPEN JOBS**. This is the best way to see all available jobs. They are broken down by types (Open Competitive, In-House, Merit Only, Casual Seasonal, Non-Merit, Exempt)

This link on the page allows you to quickly get to the type of job you are interested in. Just select the type and it moves to that section.

- OPEN COMPETITIVE (125)
 OPEN TO STATE OF DELAWARE MERIT SYSTEM EMPLOYEES ONLY Applicants may only apply if they are current State of Delaware employees in a position covered by the Merit System and who have completed their initial probationary period. (2)
 CASUAL/SEASONAL (42)
 IN-HOUSE Applicants may only apply if they are current employees of the recruiting Department in a position covered by the Merit System who have completed their initial probationary period. (3)
 EXEMPT-NON MERIT (8)
- 2. You can also **Narrow your search** by selecting a *Keyword, Location, Agency, Type and Category*.

Remember we cannot guarantee your filtered search will deliver all the results you want. The search is based on our merit class titles and can be limited depending on the word(s) you chose to enter for the search.

Some Exempt Agency jobs (like DTI) are not found in our "Category" search or email/text alerts as they do not utilize the same job codes as our Merit jobs. To find all of DTI's opportunities search by the "Type" Exempt-Non-Merit.

Q Filter Open Jobs		
Keyword		
Enter keyword(s)		
Location		
All Areas		~
Agency/Dept		
All Agency/Depts		~
Туре		
Select Recruitment Type		~
Category (Toggle Multiple)		
All Categories		~

Remember for Merit jobs, you also can sign up for email/text alerts to get notified when a job opens.

3. Another way to sort is by selecting "Job Title" or "Filing Deadline" in the list of open jobs.

Just select the word "Job Title" in the listing of postings and it will sort A-Z or Z-A

Job Title	Work Locations	County	Department	Salary	Filing Deadline	Check Status
Youth Rehabilitation Counselor Supervisor 060121-MDDV04-370400	Terry Childrens Psyc Center: (10 Central Ave, New Castle, DE, 19720)	New Castle	SCYF/Child Mental Health Svcs	Yearly: \$39,484.00/Min - \$49,355.00/Mid	Tuesday, June 8, 2021 11:59 PM	Status
Youth Rehabilitation Counselor I 051721-MDDV01-370500	Delaware Youth and Family Ctr: (1825 Faulkland Rd, Wilmington, DE, 19805) Stevenson House: (Rt 113, Milford, DE, 19963)	Kent,New Castle	SCYF/Youth Rehabilitation Svcs	Yearly: \$29,676.00	Friday, June 11, 2021 11:59 PM	Status
Vocational Rehabilitation Senior Counselor 052721-MDDU03-350800	Milford Walnut St. Bldg.: (18 N. Walnut St, Milford, DE, 19963)	Sussex	DHSS/Visually Impaired	Yearly: \$42,242.00/Min - \$52,803.00/Mid	Thursday, June 10, 2021 11:59 PM	Status

3. Select the word "Filing Deadline" in the listing of postings and it will **sort Ascending or Descending.**

Job Title	Work Locations	County	Department	Salary	Filing Deadline	Check Status
Physical Plant Maintenance/Trades Mechanic III 021021-MCCK04-350100	Stockley Center Patriots Office: (28351 Patriots Way, Georgetown, DE, 19947)	Sussex	DHSS/Administration	Yearly: \$35,184.00/Min - \$37,854.00/Mid	Monday, June 7, 2021 11:59 PM	Status
Senior Custodial Worker 042621-MCAB02-350100	Herman Holloway Campus: (1901 N DuPont Hwy, New Castle, DE, 19720)	New Castle	DHSS/Administration	Yearly: \$18,756.00/Min - \$23,445.00/Mid	Monday, June 7, 2021 11:59 PM	Status
Cook 051021-MCBA01-351100	Stockley Center Patriots Office: (26351 Patriots Way, Georgetown, DE, 19947)	Sussex	DHSS/Developm Disabil	Yearly: \$22,981.00/Min - \$28,726.00/Mid	Monday, June 7, 2021 11:59 PM	Status

Review the Job Postings

Click on the actual "Job Title" to view the complete job posting and to view the job duties and requirements.

	Youth Rehabilitation Counselor Supervisor Recruitment #060121-MDDV04-370400
Opening Date	6/2/2021 12:00:00 AM
Closing Date	6/8/2021 11:59:00 PM
Type of Recruitment	Open Competitive
Salary	Yearly: \$39,484.00/Min - \$49,355.00/Mid
Salary Plan	M37
Pay Grade	13
Shift Hours	Various Shifts - Weekends and Holidays Required
Employment Type	Actual Vacancy
Employment Term	Regular
Agency	SCYF/Child Mental Health Svcs
Location(s)	Terry Childrens Psyc Center: (10 Central Ave, New Castle, DE, 19720)
Contact Name	DSCYF-Human Resources
Contact Phone	302-633-2553
	Go Back Apply <u>View Benefits</u>
	- 8 -



JOB REQUIREMENTS for Youth Rehabilitation Counselor Supervisor

Applicants must have education, training and/or experience demonstrating competence in each of the following areas:

- 1. At least 21 years of age.
- 2. Possession of a High School Diploma or equivalent.
- Three years experience in behavior management such as understanding, explaining, describing and predicting behavior, studying the connection between behavior and its causes and identifying appropriate behavior modification strategies for individual situations.
- 4. Three years experience in maintaining the security and safety of individuals and facilities.
- Three years experience in supervising youth by overseeing daily activities such as recreation, work details, meals, self-care, transportation or education.
- 6. Three years experience in instructing, tutoring, or mentoring individuals or groups.
- 7. Six months experience in child and adolescent development.
- 8. Six months experience in interpreting laws, rules, regulations, standards, policies and procedures.
- 9. Six months experience in narrative report writing.
- 10. Knowledge of staff supervision acquired through course work, academic training, training provided through an employer, or performing as a lead worker overseeing the work of others; OR supervising staff which may include planning, assigning, reviewing, and evaluating the work of others; OR supervising through subordinate supervisors a group of professional, technical, and clerical employees.

Conditions Of Hire

Applicants must be legally authorized to work in the United States. DNREC does not provide sponsorship for holders of H-1 B Visas.

Criminal background check: A satisfactory criminal background check is required as a condition of hire. The recruiting agency may require the applicant to pay for the criminal background check as part of the conditional offer of hire.

Applicants must be legally authorized to work in the United States. The State of Delaware Executive Branch participates in the Federal E-Verify system where the State will provide the federal government with each new hires Form I-9 information to confirm that you are authorized to work in the U.S. For more information refer to our job seeker resources.

Benefits

To learn more about the comprehensive benefit package please visit our website at https://dhr.delaware.gov/benefits/

Selection Process

The application and supplemental questionnaire are evaluated based upon a rating of your education, training and experience as they relate to the job requirements of the position. It is essential that you provide complete and accurate information on your application and the supplemental questionnaire to include dates of employment, job title and job duties. For education and training, list name of educational provider, training course titles and summary of course content. Narrative information supplied in response to the questions must be supported by the information supplied on the application including your employment, education and training history as it relates to the job requirements.

Once you have submitted your application on-line, all future correspondence related to your application will be sent via email. Please keep your contact information current. You may also view all correspondence sent to you by the State of Delaware in the "My Applications" tab at www.delawarestatejobs.com

Accommodations

Accommodations are available for applicants with disabilities in all phases of the application and employment process. To request an auxiliary aid or service please call (302) 739-5458. TDD users should call the Delaware Relay Service Number 1-800-232-5460 for assistance. The State of Delaware – An Equal Opportunity and Affirmative Action Employer.



Click on a link below to apply for this position:

Fill out the Supplemental Questionnaire and Application NOW using the Internet.	Apply Online
Contact us via conventional means.	For further assistance, you may contact us by phone at (302) 739-5458, or e-mail at jobs@delaware.gov.

Make sure you meet the Job Requirements and any Selectives that are listed on the posting.

	Principal Planner Recruitment #052521-MFEA07-100200
Opening Date	5/29/2021 12:00:00 AM
Closing Date	6/11/2021 11:59:00 PM
Type of Recruitment	Open Competitive
Salary	Yearly: \$59,252.00/Min - \$74,065.00/Mid
Salary Plan	M37
Pay Grade	19
Shift Hours	8:00 a.m 4:30 p.m.
Employment Type	Actual Vacancy
Employment Term	Regular
Location(s)	Haslet Armory: (122 Martin Luther King Jr. Blvd. South, Dover, DE, 19901)
Contact Name	OMB/Personnel Office
Contact Phone	302-672-5122
	Go Back Apply View Benefits
	in f 💆 🖾
Summary Statement	
	olicy expertise at the State level. Positions at this level are found at the State Office of Planning Coordination with dination the State's overall planning policy, functioning as the top management level of planning professional in

Selective Requirement

Selective Requirements must be met in addition to the job requirements. Applicants who do not possess the selective requirement will not be qualified.

1. Six months experience in collecting, analyzing and mapping Geographic Information System (GIS) data.

representing the State's top officials in planning policies at the state, regional and national level.

Once you have found a job that you would like to apply for, you will begin the on-line application process by selecting the Apply button on the posting.

Starting the Application Process

Once you have selected the apply button you will see this screen:

Terms of Use Agreement

Application Instructions for Program Compliance Specialist

PLEASE FILL OUT THE APPLICATION COMPLETELY.

You are REQUIRED to Save & Continue this section for EACH application submitted.

Your Responsibilities as the Applicant

- 1. Before sending your application in to State of Delaware, it is your responsibility to ensure correctness of all information submitted in the
- application. If you would like a copy of the application for your records, it is your responsibility to print a copy in the "Review Section".
 You are required to provide a valid email address. Check to be sure that you receive an email confirming that your application was sent to the State of Delaware. This email is sent immediately upon receipt of your application. You should receive this confirmation email within
- one day after clicking on the "Send" button.
 If you do not receive the confirmation email, it is your responsibility to contact the Office of Management and Budget/Human Resource
- Management. If you fail to do so, your application may not be considered for the opening for which you have applied.
 Cookies must be turned on in your browser in order to use this online application system. Click here for more information about how cookies are used.
- 5. Please do not open two applications in different browser windows at the same time. You can only have one application open at a time.

Note

Your application is submitted using Secure Encryption to ensure the privacy of all information you transmit over the Internet.

The Office of Management and Budget/Human Resource Management and the developers of the State of Delaware online employment application system are not responsible or in any way liable for any computer hardware or software malfunction which may affect your employment application or the applicant selection process.

By accepting the Terms of Use Agreement set forth here, you agree to all of the above terms and you agree to use this online employment application system only for the submission of bona fide employment applications to State of Delaware. Any other use of this online employment application system, including without limitation any copying, downloading, translation, decompiling or reverse engineering of the system, data, or related software, shall be a violation of this Terms of Use Agreement.

I agree with the above terms of use.



Previously Registered:

If you have already created a user account in DEL, just click on "I have Registered Previously" to log back in and begin a new application.

Retrieving Your UserID or password:

If you forget your UserID or password the system will find it for you.

You will see two links on this page, <u>Forgot Your UserID?</u> or <u>Forgot Your Password?</u>. Click the appropriate link and fill in the information requested.

Click I Forgot My UserID and your UserID will be displayed or click I Forgot My Password and your password will be emailed to you.

Make sure you keep your e-mail current! Use the "Update my Contact Information" icon on the home page to make changes.

Update My Contact Info

If you continue to have problems logging in, please contact us at jobs@delaware.gov or call (302)739-5458

First Time User:

If you are a first-time user in DEL when you click on "Apply". You will select the "I am a New User" Icon. You will then be prompted to create your own personal/confidential user account which will enable you to complete the on-line application.

Register a New Username

I am a NEW USER

- 1. Click
- 2. Enter the requested information.

	You are required to pro	ovide the following information.
	First Name	
	Last Name	
	Middle Name	
	First 3 Letters of Last Name at Birth	
	Last 4 Digits of Your Primary Phone Number	
	Your Most Recent Zip Code	
	Month of Birth	Select One 🗸
	Day of Birth	Select One V
Write your	Please confirm that yo	ur e-mail address is correct.
UserID and password	e-mail address	
down for future use.	confirm e-mail address	
	Please give yourself a	UserID which is at least 8 characters.
\bigcirc	UserID	(up to 10 characters)
0	Please select a Passwo	ord which is at least 8 characters and a combination of letters and digits.
-		

Submit Registration

- 3. Once you have entered all of the information, click
- 4. You are now registered in DEL.
- 5. The application will open, and you can complete now or at a later time. Once it is complete, you will be able to copy your demographic information into other applications when you begin to apply.

Important!

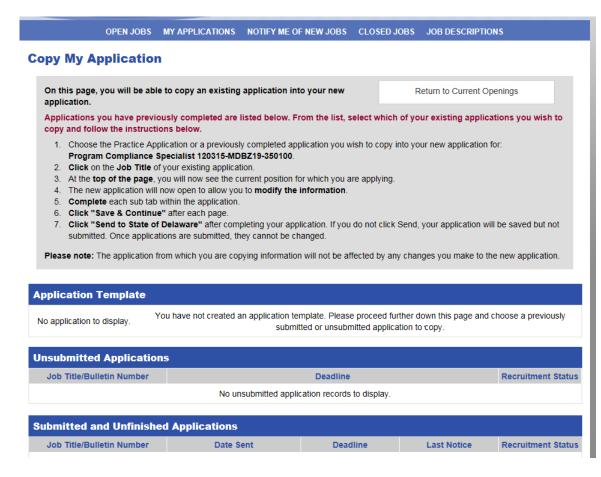
A P r	An account with this U bast, please enter the s registered here, please	serID already exists. If you have registered with us in the system as an existing user. If this is the first time you have try again with a different UserID.
	New Registration	Click on New Registration if you have never before registered or used the online application system for State of Delaware.
	Existing Registration	Click on Existing Registration if you have previously registered to use the on-line application system for State of Delaware. Help is provided if you do not remember your userID or password.

If this pop up window appears while trying to register, it means that an account with this UserID already exists as seen by the note at the top of the screen. Go back and register as a new user again and use a different **unique UserID**

If you get this screen without the note at the top you probably have an existing registration. So, enter as a registered user and use the "Forgot userID" and "Forgot Password" icons or contact our office.

My Job Applications

If you have previously applied for positions in DEL you will see a screen similar to this:



To apply for the current position, click on one of the job titles of one of your submitted applications and all of your stored information will transfer to the new application (it is best to use the most recent if you have made any recent edits). If you have never applied before and you just registered as a new user, you will not get the copy screen above. A new application will open, and you will need to enter all of the required information into the application and submit.

Remember:

You must complete the supplemental questionnaire on each application that you submit.

You must also go to the Profile Tab and select the location(s) that interest you and select how you heard about the position.

Save and continue

Save and Continue

on each tab before submitting

Save and Continue

Note: Read the important tips at the end of this document about copying your supplemental questionnaire answers from one application to another.

The Employment Application

The employment application is divided into nine tabbed sections.

Any area that includes a * (red asterisk) MUST be completed in order to open the next tabbed section.

Once you have completed the information in a section, click to save your work on that tab and open the next section.

You will be able to go back and make changes if desired.

The system is setup to automatically save your data every time you complete a

section by pressing.

Save and Continue

Note: To finish your application at a later time, save your work, exit out and when you are ready to return to the application simply click MARPICATORS from the home page and select the application that you need to finish.

Just choose the title of the application from your unsubmitted list and continue completing the application or to make revisions to the application.

Remember you do not have to complete the entire application at once. You can complete a tab and save and exit at any time. To save the information on the tab, **all required information on the tab needs to be complete before saving**. To return to the application, just go to "My Applications" and log in to continue edits. Make sure you submit before the deadline. And make sure you get a confirmation email once you have submitted.

Supplemental Questionnaire Tab

For each question, click the radio button \bigcirc that best meets your knowledge or experience level. Then to support your response, provide a **detailed** description of your:

- Work experience: include employer, dates of employment, job title and duties.
- Education and training: provide educational providers, training course titles and summary of course content.
- Make sure that the information on your education and work history tabs of the application supports your answers.

Do you have possession of a Bachelor's degree or higher in Chemistry, Biochemistry, Biotechnology, or related field?

Yes O

To support your response, please provide a detailed description of your work experience to include employer, dates of employment, job title and duties. For education and training to support knowledge requirements, please provide educational providers, training course titles and summary of course content.

Do you have six months experience in using laboratory equipment and instrumentation?

Yes

No 🔘

To support your response, please provide a detailed description of your work experience to include employer, dates of employment, job title and duties. For education and training to support knowledge requirements, please provide educational providers, training course titles and summary of course content

EEO/AA Tab

This EEO survey is **voluntary**. You can enter your EEO/AA information on this Tab to help us comply with state and federal record keeping and reporting requirements. Hiring Managers will not have access to this page.

discrimin orientatio									
It is the p discrimin orientatio									
sexual as	ate on the ba	sis of, race ormation, (, color, relig	ion, national	origin, age,	sex, mental o	r physical disa	ability, marit	ortunities and to not al status, sexual mestic violence,
The information requested in this voluntary applicant survey will be used to assist state agencies in complying with state and									
federal record keeping and reporting requirements. Please provide the following information to document and assess the effectiveness of our Affirmative Action Program. Hiring									
	s will not hav						of our Affirma	itive Action	Program. Hinng
EEO/AA	Informatio	n							
	DISABILITY	Are you	i a person w	ith a disabilit	y as covere	d under the Ar	mericans with	Disabilities	Act?
		⊖ Yes							
		○ No							
	AGE GROUI	P Selec	tone 🗸						
cho	ETHNICIT check only on- ice which bes describes you race/ethnicit	e An st OHisp Hisp Black Blach	nerican India anic spanic or La k ack or Africa e nite-Non His ian-Non His re Hawaiian tive Hawaiia or more Rau	tino n American-N panic or Latir panic or Latir or other Pac an or other Pac	Native-Nor Non Hispani no ific Islander acific Island	er-Non Hispan			
	GENDE	R O Male O Fem O Non-	ale						
				Save and	d Continue	Clear			

Profile Tab

Enter your personal information on this Tab (Questions with a * next to them are required):

SupQu	EEO Profile School Work Resume Review Send Exit
You are REQUIRED to S	ofile Information Save & Continue this section for EACH application submitted.
Personal and Conta	ct Information
First Name*	
Last Name*	
Middle Initial	
Preferred Name	
Preferred Pronouns	 She/Her/Hers He/Him/His They/Them/Theirs Other Prefer not to share
Mailing Address* Number, Street and Apt.	
City*	
State*	Select State or Other

School Tab

Enter your education information on this Tab (Questions with a * next to them are required):

	00			
Have you graduated* from High School or passed the G.E.D.?	●Yes ○No			
Have you attended a* vocational or business school?	⊖Yes ●No If yes, give complete info	mation in the table below.		
Did you attend* colleges, universities, or other technical schools beyond high school?	●Yes ○No If yes, give complete info	mation in the table below.		
Colleges, Graduate, F	rofessional, Business	, and/or Trade School(s) Atten	ded	
Name of School	Major	Dates Attended		
Location	Minor	Degree Received		

Make use you use the right format when entering dates!

rk Tab r your wol	k experie	nce on th	nis Tab:					
Sup Qu	EEO/AA	Profile S	School Work	Resume	Review	Send	Exit	
nloyment l		. Tonic C	WORK	Resulte	Action 1	oena	LAN	
		ent position, sta	ite your employmen	t record. Please	provide all of	your releva	ant experi	ence. A
JME DOES NOT	SUBSTITUTE fo	or this section of	the application. Thi	s section MUST	BE COMPLE	TED.		
Title	Dates		Employer			V	ew/Edit	
ployment experi	ence records to d	lisplay.	•					
nployment experi	ence records to d	lisplay.	· ·					
1	have Employmen	t Experiences			mployment E	xperiences		
ı have wc		t Experiences		I have NO E Noyment expe e NO employ	eriences			
have wo	have Employmen rk experie) work exp	t Experiences ence, clic perience,		oloyment expo e NO employ	eriences ment exper	iences		ed)
have wo	have Employmen rk experie) work exp	t Experiences ence, clic perience,	click hav	oloyment expo e NO employ	eriences ment exper	iences		ed)
have wo have NC your wo	have Employmen rk experie) work exp	t Experiences ence, clic perience, nce (Que	click hav	oloyment expo e NO employ	eriences ment exper to then	iences		ed)

Name of Employer*	
Mailing Address*	Street Address
	City
	State Select State or Other
	Zip
Phone number	
Dates of employment*	From To
Avg # hrs worked/wk*	
Full- or Part-time*	○ Full-time ○ Part-time
No of Employees* Supervised	
Job Title*	

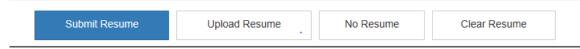
Click I am done with my Job History Click

Add another Employment Experience to add another job to your application. to move to the next part of the application.

Resume Tab

This section of your application is optional but if you want to submit a resume, you should use this tab. Do not e-mail your resume separately.

If you already have your resume in another word processing program (we accept these formats; "doc", "jpg", "pdf", "xls", "txt", "rtf"), you can upload your resume.



Click the "Upload Resume" button and select the file to attach from your computer.

Copy and paste your resume into the space provided.

- 1. Open your file containing your resume
- 2. Highlight the resume—a shortcut is to press [Ctrl] and the letter "a"
- 3. Copy the highlighted text—a shortcut is to press [Ctrl] and the letter "c"
- 4. Click in the text area and press [Ctrl] and the letter "v" to paste your text.

	Sup Qu	EEO/AA	Profile	School	Work	Resume	Review	Send	Exit	
Resun	ne									
Submissio	n of your Res	ume is optional	l.							
Des • You syst your on ti • The Micr inpu Res app • Clict	cription. The f may cut and em is window r word proces his resume pa text area belo rosoft Word. F It text area be ume. If you no ear as you work k on the "Sub	following types paste, or type y is, then use cor sing (or other) a age, use contro ow is designed lowever, the Re low. Review yo eed to reformat build like in the p mit Resume" build	of attachmer your resume htrol-c (the cc application to I-v to paste th for ASCII tex esume in you bur printed ap t parts of you printed applic utton when you	nt's can be up in the text ar opy command the windows he text from t kt. ASCII text ur final printer oplication in th r Resume, us cation. ou are done	oloaded ("d rea below." d from one s clipboard the clipboard will not dis d application he "Review se carriage or click on	rom your file sy oc", "jpg", "pdf", The text area wi windows applic With the curso rd into the resur play all formatti on will probably Part" to determ returns and spa the "No Resum Resume and sta	"xls", "kt", "r ill expand to f ation to anoth or positioned a me input area ng from a wo retain better f nine if you ner aces in the te e" button to g	tf"). her) to copy at the begin l. rd processin formatting th ed to reform xt area belo	ume. If yo highlight ning of th ng progra han that s nat parts o bw so that	our operating ted text from the input area am such as shown in the of your t it will
No Res	sume - C	lick to co	ontinue	complet	ting yo	ur emplo	yment a	applica	tion w	vithout
submi	tting a re	esume								
Submi	t Resume	click to	add yo	ur resul	me to	your emp	oloymen	t applio	cation	I
Clear F	Resume	- click to	clear th	ne text a	area					

You can also cut and paste your resume into the text box. Remember: The text area is designed for ASCII text. ASCII text will not display all formatting from a word processing program such as Microsoft Word. However, the Resume in your final printed application will probably retain better formatting than that shown in the input text area below. Review your printed application in the "Review Part" to determine if you need to reformat parts of your Resume. If you need to reformat parts of your Resume, use carriage returns and spaces in the text area below so that it will appear as you would like in the printed application.

Review Tab

This section allows you to view your entire employment application. Each part of your application has an **EDIT** button. Clicking that button will open the appropriate section of your application and allow you to make changes.



Send Tab

After you have filled in all of your information, and you have reviewed your

application, click on the

Ready to Send App

to take you to the "Send" Tab.

Note: Once you have submitted your application **no changes or additional information can be submitted.** The system automatically screens applicants and once this is completed, the responses cannot be changed. For future reference, to ensure that you have sufficient time to review the accuracy of your submission, the DEL system is set up to automatically save your data every time you complete a section by pressing the Save and Continue button. To finish your application at a later time simply click on "My Applications" from the home page and select the application that you need to finish. The application will have a "Finish" symbol at the top to remind you that the application is not complete. Click on this symbol and you will be back in your application and can continue or make revisions. You can then ensure that before you actually submit your final application **must be submitted prior to 11:59:00 pm on the closing date.**

Read the Applicant Release of Employment Information and check the boxes that indicate that you agree to the terms and submit your application to the State of Delaware as seen below:

By checking this signature box, I certify agreement with the terms given above for Applicant Release of Employment Information.

By checking this signature box, I certify that I have read and understand the job posting for complete job requirements and conditions of employment as stated. I also certify that this application was completed by me, that all entries on it are true, and that I seek employment under these conditions.

□ I am knowingly sending in my application to the Office of Management and Budget/Human Resource Management with NO employment experiences listed in the WORK section of the application. (If you wish to add employment experiences to your application before sending it in, click on the "WORK" button above.) Note: The question above is only asked if you do not enter any employment experiences.

You will receive a confirmation e-mail once your application is submitted.

If you do not receive a confirmation e-mail, you have not successfully submitted your application. Email jobs@state.de.us or call 302-739-5458 with questions within 24 hours.

Applications submitted using the Online Employment Application are date and time stamped when you press the submit button.

View or print a submitted application

Click.

My Applications

Click on the application you wish to view or print.

Click

Print My. Application

Email Alerts

Email Alerts

The "Email Alerts" icon will allow you to automatically receive e-mail notification when the job titles you selected have an open job posting. Note: This service is good for six months. At the end of six months you will need to sign up again if you are still looking for opportunities.

When you click the icon, you are directed to the page below:

Sign up for E-mail Alerts and/or Text Alerts!

Never miss an opportunity! Register below to receive e-mail alerts and/or text alerts for job classes that interest you. Once you have signed up, you will receive the alerts on the day the job opens. You will receive alerts for 180 days. If you are still looking at that time, you will need to register again for the alerts.

Select a category below or "check all boxes" to see a list of job titles. Place a check in the small box to the left of the Job code(s) to select those you wish to sign up for. You can select multiple classes. When you are done, select the blue "Add all Checked Classes to My Job Search Agent."

You will see all the titles that you have selected. You can choose to go back and add more or if you are done, you can select "Finish." On the next screen you will enter your email and/or cell phone number and select "Next." Last step is to select "Subscribe" to receive the alerts for 180 days!

Check all occupational groups you wish	to include in your Job Search.				
Accounting and Fiscal Services	Administrative and Support Services				
□ Agriculture, Natural Resources & Sciences □ Arts, History & Museum Services					
Engineering, Planning & Technical Services					
Health and Safety	Health Care				
Human Resource/Training	Human Services				
Information Technology	Labor, Trades & Crafts				
Land Acquisition/Property Management	Law Enforcement and Public Safety				
Legal Services	Library Services				
Marketing/Public Relations	Nursing				
Research and Analysis	Supply, Procurement, Contracting				
s	ubmit Back Check all boxes Uncheck all boxes				

Select the occupational groups that interest you and click submit to view the job titles. If you want an alphabetical list of all job titles just click submit without any selections.

Class Specifications

You can search the Class Specifications table using the **Search** feature or **Select Job Groups** feature to narrow the list of Class Specifications

Click on any Class Specifications below to view it and sign up to be notified when a job in this class opens.

To select multiple classes, check the box next to each Class Specifications below and then click the Add All Checked Classes to My Job Search Agent button and follow the instructions to submit an interest card.

To cancel or change interest card subscriptions, click here to Unsubscribe.

D

Search

A B C D E F G H I J K L M N O P Q R S T U V W X Y Z

Se

Add All Checked Classes to My Job Search Agent

A Yearly Min - Max Salary Grade

MABB01 - Accountant \$31,440.00 - \$47,160.00 010
MABA02 - Accounting Specialist \$27,458.00 - \$41,188.00 008
MABA01 - Accounting Technician \$23,986.00 - \$35,980.00 006
MDCA01 - Active Treatment Facilitator \$23,986.00 - \$35,980.00 006
MDCB01 - Activity Aide \$23,986.00 - \$35,980.00 006
MDCB02 - Activity Aide II \$25,663.00 - \$38,495.00 007
MDCC01 - Activity Therapist I \$29,384.00 - \$44,076.00 009
MDCC02 - Activity Therapist II \$33,638.00 - \$50,456.00 011
MDCZ09 - Activity Therapy Program Coordinator \$44,094.00 - \$66,140.00 015
MCCF01 - Adaptive Equipment Technician I \$27,458.00 - \$41,188.00 008
MCCF02 - Adaptive Equipment Technician II \$31,440.00 - \$47,160.00 010
MABB03 - Administrative Accountant \$38,515.00 - \$57,773.00 013

Place a check mark next to the job titles of the positions that you wish to receive an e-mail alert. When you have selected all of the job titles that you want, click the blue bar at the top "Add All Checked Classes to My Job Search Agent"

The screen will reflect the Job Titles that you selected:

You have added the following classes:

- MABA01: Accounting Technician
- MABA02: Accounting Specialist
- MABB01: Accountant

Please make sure your POP-UP Blockers are turned off before you click "Finish".

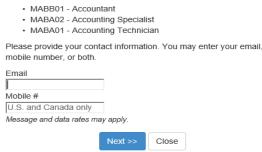
Continue Searching Classes

Finish

If you want to add more, click the Continue Searching Classes bar. If you are done click Finish.

A pop up window will appear where you will enter your e-mail address:

You have selected to subscribe to the following:



Enter the e-mail address, mobile phone number, or both.

Another window will open and if you will click subscribe to sign up:

Job Alert Submission
Confirm your subscriptions listed below by clicking on the Subscribe button.
 MABB01 - Accountant MABA02 - Accounting Specialist MABA01 - Accounting Technician
Subscription Length
180 days, starting now.
Subscribe Close

An e-mail confirmation will be sent to you and it will contain an unsubscribe button. Save this e-mail as it is the only way to unsubscribe.

Update My Contact Info

On the Home page you can update your demographic information like phone number, address at any time and it will change the information across all applications when you save.

My Applications

When searching for applications that you have started or submitted, you will find them at "My Applications" on the home page. Here you will see all applications started, submitted, notices sent and more.

- If you wish to use your answers on the Supplemental Questionnaire (SQ) in future applications, please save your SQ answers into a word document before submitting your application. When you start a new application, you will be able to cut and paste the answers into the new application from the word document and make any edits. There is no spell check in DEL so you will be able to check spelling and grammar in word before pasting it over into the new application.
- If you wish to copy your answers from a previously submitted application into a new application, log into the old application and copy your answers into a word document as stated above. Exit completely out of the old application before logging into the new application. Do not just minimize the old application and then try to log into a new application. When you minimize that application and log into the new one, the system will not allow you to submit your new application.
- If you forget your user ID and/or password, DO NOT create a new profile. Use the "Forgot User ID or Password" icons or e-mail jobs@delaware.gov for assistance.
- To change your email address or contact information, Click the yellow icon on the Home page labeled "Update Info". Log in and you will be able

- 28 -

to change the information and it will update all of your previous applications.

- Make sure all levels of pop-up blockers are turned off when using the DEL system.
- When filling out the Supplemental Questionnaire, make sure that you answer all required questions marked by a *.

If you still have questions, e-mail us at jobs@delaware.gov or call 302-739-5458 during normal business hours.